# User guide for eGIRO application

### (updated as of September 2024)

# Table of Contents

Accessing the e-Giro Application Form	2
e-GIRO application with DBS bank account	5
e-GIRO application with OCBC bank account	9
e-GIRO application with UOB bank account	13
Contact Us	15

### Accessing the e-Giro Application Form

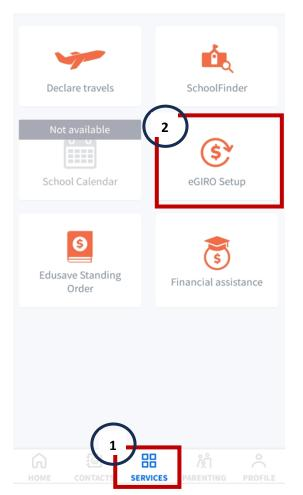
There are two methods to access the form.

- Mobile Devices: Parents Gateway App
- Desktop/Laptop: MOE eGIRO portal

#### **Parents Gateway App**

- 1. Upon successful login, click on **Services** (bottom menu)
- 2. Click on eGIRO Setup

### **Services**

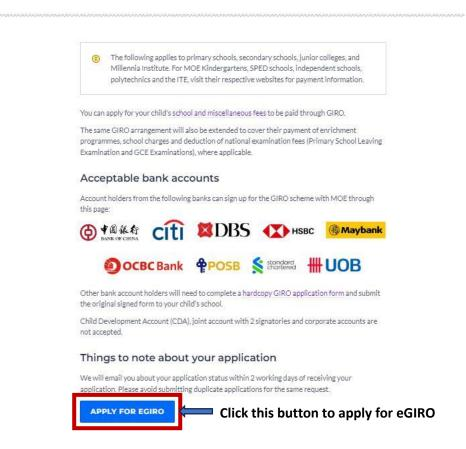


#### **MOE eGIRO Portal**

1. Navigate to https://www.moe.gov.sg/financial-matters/fees/egiro

# Whichever way you choose, you will see the following page. Apply for eGIRO

Use our digital service to apply for GIRO arrangement for your child's school and miscellaneous fees at primary, secondary or pre-university level.



You will be redirected to a website hosted by DBS, the service provider for e-GIRO with MOE. You will need to have internet banking access for this service.

- 1. Fill in your personal details. All fields are mandatory.
- 2. Select your preferred bank from the dropdown list.
- 3. Read and accept the terms and conditions by checking the box.

eGRO Direct Debit Authorisation (DDA)

This eGIRO application w	oin GIRO scheme with Ministry of Education. ill take less than 10 minutes to complete. g details. All fields are mandatory.
Applicant name	Name of person submitting this application.
Applicant NRIC/ FIN	NRIC/FIN of person submitting this application.
Applicant e-mail	Email of person submitting this application.
Bill reference no.	UIN of the student applying for GIRO.
Account holder's name	Name of Account Holder (as stated per bank)
Select ban 2 Please scroll No error count for more bank selections	select Bank
3	By providing and submitting the information as set out on this portal, you consent to the Government of Singapore's (as represented by the Ministry of Education (MOE) and its service providers) collection, use and processing of the information in Singapore and overseas, as well as the

### NOTE:

- a) We are currently unable to accept eGIRO online application from Industrial and Commercial Bank of China (ICBC) although option is available in the drop-down list. In addition, joint accounts requiring 2 signatories, OCBC joint accounts, and corporate accounts cannot be accepted for e-GIRO applications. If you wish to set up GIRO with MOE using these accounts, you may submit a <u>hardcopy GIRO</u> <u>application form</u> to your child's school instead.
- b) Mainstream schools are not approved institutions for the use of CDA funds by MSF. Therefore, CDA funds cannot be used for payment of school fees and enrichment programme fees. Please apply for eGIRO using other bank accounts.
  - 4. Click 'Submit' to proceed.

MOE and its service provider(s) shall not, in any event, be liable for any loss, expense, damage, cost or any other liability incurred or suffered arising from or in connection with (i) any inaccuracy or incompleteness of the information entered by you; (ii) any system, server or connection failure, error, omission, interruption, delay in transmission, computer virus or other malicious, destructive or corrupting code, agent, program or macros; (iii) your use of the services pursuant to which you are providing and submitting the information on this portal.

If you encounter any issues and/or require assistance, please click here for answers to our Frequently Asked Questions or submit your feedback at www.moe.gov.sg/feedback.



5. You will be re-directed to your selected Internet banking portal to complete the transaction. Please see below for DBS, OCBC and UOB. Alternatively, you can use the table of content (above) to navigate to your relevant bank section.

### e-GIRO application with DBS bank account

i) At the internet banking portal, log in using your User ID and pin number.

	🗱 DBS 🛉 POSB	
	Securely log in with your DBS or POSB account to continue this transaction	
	User ID	
	PIN By proceeding, you consent to DBS disclosing to third parties your	
	personal data required to process your requests.	
	Cancel Log in Forgot User ID & PIN	
Terms & Conditions   Privacy Policy   Fair	Dealing Commitment   Compliance with Tax Requirements   ©2020	DBS Bank Ltd Co. Reg. No. 196800306E

ii) To verify that you are at the correct page, the purple e-GIRO logo will be visible at the top of the screen.

	Welcome to eGIRO Arra	ngement
Billing Details	Setup Arrangement	
Billing Organisation	My Account	
Ministry of Education	Select an account	~
Bill Reference Number (j)	Payment Limit (ī)	
UIN of the student applying for GIRC Billing Purpose	Input a limit	If you do not wish to set a maximum eGIRO payment limit, please enter "0" as
OTHER	Avoid unauthorised payments by setting up a limit	your payment limit
	Billing End Date (optional)	
	Select a date	
	Date should be in format DD/MM/YYYY	

- iii) Billing details will be auto filled.
- iv) If you wish to set a payment limit, please ensure it is enough to cover at least 3 months of school fees. You may check your child's estimated school fees at the <u>MOE website</u>.
- v) Leave the Billing End Date as blank. If you wish to set an expiry date, please ensure it is after your child's expected final graduation from school to avoid premature termination.

	Generation Poss eGIR⊗		Log Out
Auto-filled section		Welcome to eGIRO Arra	angement
Billing	Details	Setup Arrangement	
0	Organisation	My Account	
Minist	y of Education	Select an account	~
	erence Number (j)	Payment Limit (i)	
	the student applying for GIRO		If you do not wish to set a maximum eGIRO payment
Billing F		Input a limit	limit, please enter "0" as
011121		Avoid unauthorised payments by setting up a limit	your payment limit
		Billing End Date (optional)	
		Select a date	
		Date should be in format DD/MM/YYYY	

vi) Review the submitted details. Click 'Submit' to proceed.

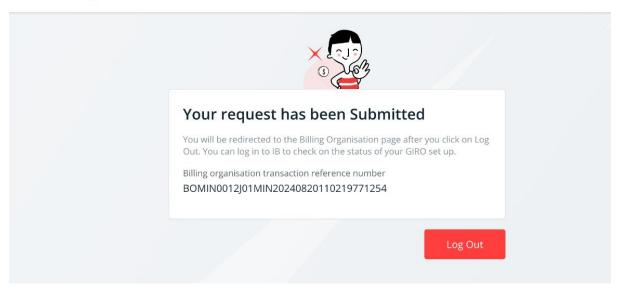
ŀ	Review		
	Billing Organisation Ministry of Education	Edit	
	Bill Reference Number		
	UIN of the student applying for GIRO		
	My Account		
	Your chosen bank account .		
	Billing Purpose OTHER		
	Payment Limit		
	No limit		
	Expiry Date No end date		
		Submit	
		Submit	

vii) Follow the 2FA instructions to complete your e-GIRO application.

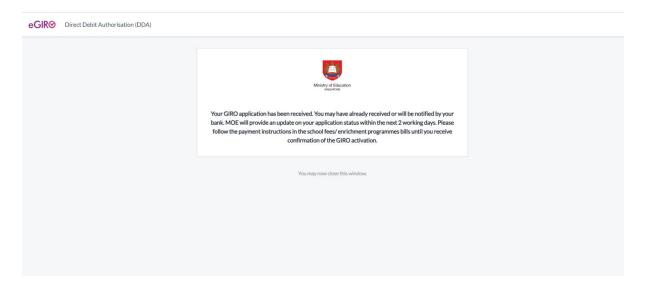
		⊠DBS <b>₽POSB</b>		
		BDBS POSE      Step 1      Tap on the notification sent to your mobile phone      OR      OR      Go to your digibank app and tap on     "Digital Token" next to the Login     button      You don't need to log in	<image/>	
Terms & C	Conditions   Privacy Policy   Fair I	Dealing Commitment   Compliance with Tax Requ	irements   ©2021 DBS Bank Ltd Co. Reg. No. 1	96800306E

viii) Upon successful submission, you will see the following screen. Click 'Log Out' to logout of your internet bank portal.

### DBS POSB eGIR®



ix) Upon log out, you will see the following screen.



#### NOTE:

Applicants can expect an email from MOE regarding their application status within 2 working days.

- a) Successful applicants will be notified about the processing timeline for the eGIRO application.
- b) Unsuccessful applicants will be informed of the possible issues and guidance on resubmission.

### e-GIRO application with OCBC bank account

i) At the internet banking portal, log in using your access code and pin number or Singpass.

<ul> <li>Security advisory: Be alert to scams that use fear factics. Do consequences'. Learn more.</li> </ul>	not be fooled by callers who try to scare you into revealing confidential details by threatening 'dire
Эосвс	
Secure Site	
Online Banking	
Access code	HIN /
PIN	
Login	
No Access Code/PiN? Click here.	20536
Login with singpass	

ii) To verify that you are at the correct page, the purple e-GIRO logo will be visible at the top of the screen.

Welcome, Name of Acco	ount Holder	Mailbox 🧿	Help English 🔻 Las	st Login: 13 Jul 2023 7:55 PM	·- 기 Logout
Эосвс					
View accounts	Transfers & payments	Investments & insurance	Customer service	Apply Rewards	
	Set up eGiro Paym Complete this set up in 09:31 mins		eG	IRO logo 📩	eGIR⊘
GIRO Services	eGIRO details				
Set up eGIRO payment	<ul> <li>Billing organis</li> <li>Ministry of</li> </ul>		Bill reference no UIN of the stu	). dent applying for GIRC	
	Nickname for a John mobile p				
	Pay from				

- iii) Billing reference no. will be auto filled. Indicate a nickname for the arrangement, select your preferred bank account.
- iv) If you wish to set an expiry date, please ensure it is after your child's expected final graduation from school to avoid premature termination.
- v) Payment limit may be pre-populated from your bank settings. Please ensure it is enough to cover at least 3 months of school fees You may check your child's estimated school fees at the <u>MOE website</u>.

Billing organisation		Bill reference no.		
Ministry of Education		UIN of the student applying	for GIRO	
Nickname for arrangement				
John mobile plan				
Pay from				
Please select		•		
Payment settings Set a payment limit and, if you wish, an e	expiry date for this a	rrangement. No payment will be made if	the	
		rrangement. No payment will be made if Expiry date (optional)	the	
Set a payment limit and, if you wish, an e amount exceeds the limit set or if the an			the	
Set a payment limit and, if you wish, an e amount exceeds the limit set or if the an Payment limit	rangement expires.	Expiry date (optional)		
Set a payment limit and, if you wish, an e amount exceeds the limit set or if the an Payment limit	rangement expires.	Expiry date (optional)		

vi) Click 'Next' to continue.

 You may not see some bank accounts in the drop-down list, as they are not accepted for e-GIRO transaction. Please refer to the FAQ link "Why are some of my accounts missing?" in the same page.

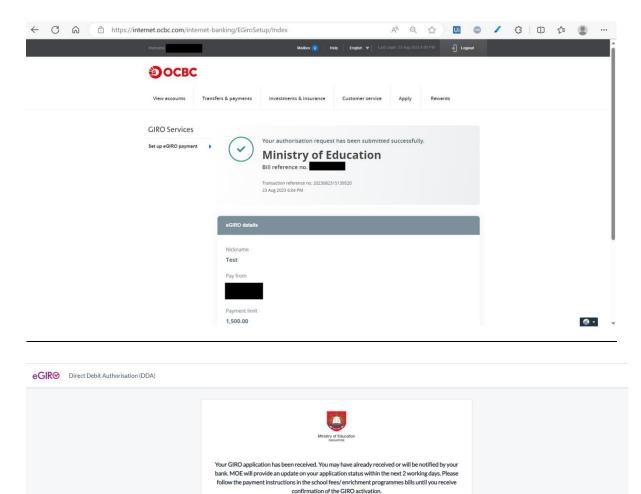
### vii) Review the submitted details.

Welcome, Name of Ac	count Holder	Mailbox 🧿 🕴	lolp   English ▼   Last	Login: 13 Jul 2023 7:55 PM	수] Logout
Эосво					
View accounts	Transfers & payments	Investments & insurance	Customer service	Apply Rewards	
	Review a	nd confirm up in 07:46 mins			eGIR⊘
GIRO Services	Authorise	GIRO payments to			
Set up eGIRO paymen	Minis	try of Educat			
	eGIRO details	ł.			
	Nickname				

viii) Scroll and review the OCBC terms to the end. The Submit icon will change its colour. Click 'Submit' to continue.

	Scroll to review the following terms to proce	ed with your application:
	<ul><li>and customer information (as defined in the my accounts to any person and any organisa and for other reasonable purposes in accord</li><li>Reject the billing organisation's withdrawal i funds and charge me a fee for this.</li></ul>	nstruction to debit my account due to insufficient n's withdrawal instruction to debit my account even if
	Back	Cancel Submit
© OCBC. All Rights Reserved.		Conditions of Access   Security & Privacy
	organisation for bills which I am making an e eGIRO arrangement are in effect. OCBC Bank is not responsible for any of my l inaction or delay in relation to the eGIRO arra GIRO arrangement with any other bank. I fur	ad with your application: GIRO set-up application for, those will end once my boss or damage caused by or arising from any action, angement, or any failure to terminate any existing ther agree that OCBC Bank is not liable for any claims ment, or any failure to terminate any existing GIRO
	Back	Cancel Submit
© OCBC. All Rights Reserved.		Conditions of Access   Security & Privacy

#### ix) Upon successful submission, you will see the following screens.



### NOTE:

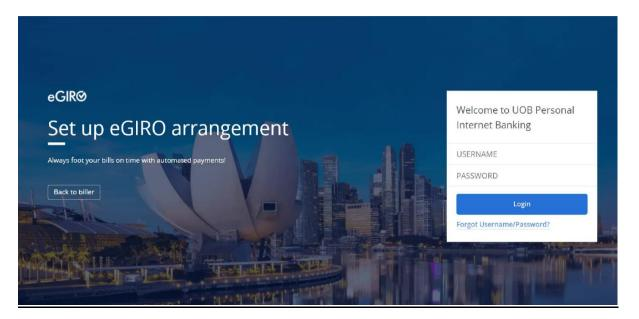
Applicants can expect an email from MOE regarding their application status within 2 working days.

You may now close this window

- a) Successful applicants will be notified about the processing timeline for the eGIRO application.
- b) Unsuccessful applicants will be informed of the possible issues and guidance on resubmission.

### e-GIRO application with UOB bank account

i) At the internet banking portal, log in using your username and password.



- ii) To verify that you are at the correct page, the e-GIRO logo will be visible at the top of the screen.
- iii) Billing reference will be auto filled. Select your preferred bank account.
- iv) Leave the payment limit as blank. If you wish to set a payment limit, please ensure it is enough to cover at least 3 months of school fees. You may check your child's estimated school fees at the <u>MOE website</u>. Then click 'Continue'.

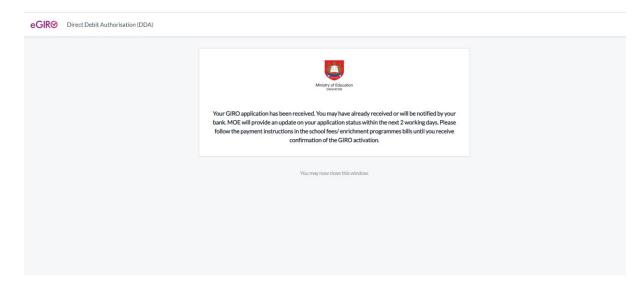
<b>₩</b> ι	JOB 大学電行 Personal Internet Banking	
	eGIRØ eGIRO logo Set up eGIRO arrangement Automate your bil payments	
	eGIRO arrangement details	
	Biller Ministry of Education	Biller Reference UIN of the student applying for GIRO
	Select Account	
	From	~
	Payment limit SGD (optional)	
	Set how much this biller can deduct per transaction By clicking continue, you are agreeing to the Terms and conditions	
	Continue Cancel	

v) Follow the 2FA instructions and click 'Submit' to complete the e-GIRO application. **UOB** \*\*\*\*\* Personal Internet Banking

eGIRØ Set up eGIRO arrangement Automade your bil beyments		
eGIRO arrangement details		
Biller Ministry of Education	Biller Reference	
From	UIN of the student appl Payment limit (SGD)	lying for GIRO
Your chosen bank account	No. payment limit	
	Player Kan	
STEP 1 Open UOB Mighty and go to 'Wighty Secure' on your pre-login screen.	STEP 2 Select 'Transaction signing code' and enter 58128858 to generate code.	STEP 3 Enter the code generated.
open oop wignly and go to mignly becare on your prenographeer.	Select managed on againing code and enter Do 120000 to generate code.	cinter and code generated.
Enter code		

### vi) Upon successful submission, you will see the following screens.

$\leftarrow$	C Q	🖞 https://pam.uob.com.sg/apimp/abseddaloginprecapture?applicantBankCode=UOVBSGSGXXX A 🔍 🖓 🔟 🧔 🖊 🎲				
HUOB **** Personal Internet Banking						
		RØ t up eGIRO arrangement re your bil payments				
)		Almost done! To confirm your submission, you will be redirected back to browser. If you are not redirected in 10 seconds, switch back to your browser.				
	eGI	RG arrangement details				
		istry of Education				
	From	m Payment limit (SGD) No payment limit				
	Refe	erence no.				



### NOTE:

Applicants can expect an email from MOE regarding their application status within 2 working days.

- a) Successful applicants will be notified about the processing timeline for the eGIRO application.
- b) Unsuccessful applicants will be informed of the possible issues and guidance on resubmission.

### Contact Us

If you wish to get in touch with us on your e-GIRO application, please send us the following details using the <u>online feedback form</u> (selecting 'Others' as the subject).

- Student UIN
- Student Name
- Date and Time of Application
- Bank Involved
- Screen capture from Internet Banking showing the successful e-GIRO arrangement (*if* you have received a successful notification from your bank but did not receive any email from MOE within 2 working days from date of application.)